

NVDA
 36 Eastern Avenue
 St. Johnsbury
 VT 05819

Site Code: 00000000044
 Station ID:
 NEWARK POND ROAD BRIGHTON
 WEST OF VT ROUTE 114
 Latitude: -999' 0.000 South

Start Time	Mon 29-Jul-02	Tue 30-Jul-02	Wed 31-Jul-02	Thu 01-Aug-02	Fri 02-Aug-02	Average Day	Sat 03-Aug-02	Sun 04-Aug-02	Week Average
12:00 AM	*	*	*	*	1	1	1	2	1
01:00	*	*	*	*	1	1	1	3	2
02:00	*	*	*	*	0	0	0	1	0
03:00	*	*	*	*	0	0	1	2	1
04:00	*	*	*	*	0	0	0	3	1
05:00	*	*	*	*	3	3	1	2	2
06:00	*	*	*	*	4	4	3	4	4
07:00	*	*	*	*	16	16	6	10	11
08:00	*	*	*	*	13	13	21	12	15
09:00	*	*	*	*	17	17	16	24	19
10:00	*	*	*	*	12	12	26	24	21
11:00	*	*	*	10	25	18	40	23	24
12:00 PM	*	*	*	16	27	22	22	23	22
01:00	*	*	*	18	22	20	25	20	21
02:00	*	*	*	16	19	18	30	20	21
03:00	*	*	*	19	29	24	28	20	24
04:00	*	*	*	23	26	24	13	26	22
05:00	*	*	*	23	27	25	25	16	23
06:00	*	*	*	10	17	14	16	12	14
07:00	*	*	*	21	13	17	14	18	16
08:00	*	*	*	16	9	12	12	14	13
09:00	*	*	*	5	6	6	9	7	7
10:00	*	*	*	5	4	4	8	1	4
11:00	*	*	*	8	5	6	3	0	4
Day Total	0	0	0	190	296	277	321	287	292
% Avg. WkDay	0.0%	0.0%	0.0%	68.6%	106.9%				
% Avg. Week	0.0%	0.0%	0.0%	65.1%	101.4%	94.9%	109.9%	98.3%	
AM Peak				11:00	11:00	11:00	11:00	09:00	11:00
Vol.				10	25	18	40	24	24
PM Peak				16:00	15:00	17:00	14:00	16:00	15:00
Vol.				23	29	25	30	26	24





















NVDA
 36 Eastern Avenue
 St. Johnsbury
 VT 05819

Site Code: 00000000044
 Station ID:
 NEWARK POND ROAD BRIGHTON
 WEST OF VT ROUTE 114
 Latitude: -999' 0.000 South

Start Time	Mon 05-Aug-02	Tue 06-Aug-02	Wed 07-Aug-02	Thu 08-Aug-02	Fri 09-Aug-02	Average Day	Sat 10-Aug-02	Sun 11-Aug-02	Week Average
12:00 AM	0	0	1	0	1	0	0	3	1
01:00	1	0	1	0	0	0	1	4	1
02:00	1	0	0	0	0	0	0	1	0
03:00	0	0	0	0	0	0	1	2	0
04:00	0	0	0	1	1	0	0	0	0
05:00	2	2	2	0	2	2	1	3	2
06:00	2	6	3	10	5	5	8	1	5
07:00	21	9	9	11	14	13	7	9	11
08:00	22	13	16	16	17	17	18	19	17
09:00	12	17	19	12	17	15	9	31	17
10:00	18	23	20	16	13	18	24	27	20
11:00	24	21	15	21	27	22	29	24	23
12:00 PM	29	6	8	25	23	18	27	30	21
01:00	22	19	17	15	27	20	33	23	22
02:00	20	23	17	18	30	22	25	17	21
03:00	19	25	17	26	20	21	23	19	21
04:00	18	20	19	14	22	19	25	20	20
05:00	17	12	18	27	23	19	16	24	20
06:00	23	9	6	11	17	13	34	12	16
07:00	13	9	7	8	8	9	17	14	11
08:00	5	6	7	5	15	8	16	10	9
09:00	5	1	4	4	5	4	7	2	4
10:00	3	2	2	5	6	4	2	0	3
11:00	1	0	0	1	1	1	3	2	1
Day Total	278	223	208	246	294	250	326	297	266
% Avg. WkDay	111.2%	89.2%	83.2%	98.4%	117.6%				
% Avg. Week	104.5%	83.8%	78.2%	92.5%	110.5%	94.0%	122.6%	111.7%	
AM Peak	11:00	10:00	10:00	11:00	11:00	11:00	11:00	09:00	11:00
Vol.	24	23	20	21	27	22	29	31	23
PM Peak	12:00	15:00	16:00	17:00	14:00	14:00	18:00	12:00	13:00
Vol.	29	25	19	27	30	22	34	30	22

NVDA
 36 Eastern Avenue
 St. Johnsbury
 VT 05819

Site Code: 00000000044
 Station ID:
 NEWARK POND ROAD BRIGHTON
 WEST OF VT ROUTE 114
 Latitude: -999' 0.000 South

Start Time	Mon 12-Aug-02	Tue 13-Aug-02	Wed 14-Aug-02	Thu 15-Aug-02	Fri 16-Aug-02	Average Day	Sat 17-Aug-02	Sun 18-Aug-02	Week Average
12:00 AM	0	0	0	0	1	0	*	*	0
01:00	1	0	2	1	2	1	*	*	1 
02:00	0	0	0	0	0	0	*	*	0
03:00	0	0	1	0	0	0	*	*	0
04:00	0	0	0	0	0	0	*	*	0
05:00	1	4	2	4	2	3	*	*	3 
06:00	5	5	4	5	6	5	*	*	5 
07:00	11	10	16	11	8	11	*	*	11 
08:00	14	11	9	16	15	13	*	*	13 
09:00	4	18	6	26	13	13	*	*	13 
10:00	17	18	12	15	*	16	*	*	16 
11:00	16	23	19	17	*	19	*	*	19 
12:00 PM	17	19	3	17	*	14	*	*	14 
01:00	14	16	16	18	*	16	*	*	16 
02:00	16	15	14	13	*	14	*	*	14 
03:00	19	18	19	24	*	20	*	*	20 
04:00	12	25	35	16	*	22	*	*	22 
05:00	15	33	19	21	*	22	*	*	22 
06:00	13	14	25	22	*	18	*	*	18 
07:00	6	12	6	10	*	8	*	*	8 
08:00	9	5	6	5	*	6	*	*	6 
09:00	6	4	7	2	*	5	*	*	5 
10:00	1	4	2	0	*	2	*	*	2 
11:00	1	0	3	0	*	1	*	*	1 
Day Total	198	254	226	243	47	229	0	0	229
% Avg. WkDay	86.5%	110.9%	98.7%	106.1%	20.5%				
% Avg. Week	86.5%	110.9%	98.7%	106.1%	20.5%	100.0%	0.0%	0.0%	
AM Peak	10:00	11:00	11:00	09:00	08:00	11:00			11:00
Vol.	17	23	19	26	15	19			19
PM Peak	15:00	17:00	16:00	15:00		16:00			16:00
Vol.	19	33	35	24		22			22
Grand Total	476	477	434	679	637	756	647	584	787
ADT		ADT 262		AADT 262					